
EBT CARD 6 LOCK/UNLOCK IS HERE!

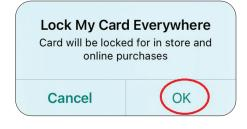
Lock Your EBT Card To Stop Theft

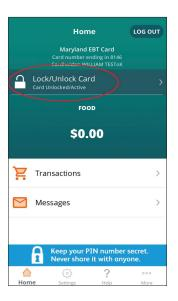
Marylanders now have a quick and easy way to protect their Electronic Benefits Transfer (EBT) cards from scammers who steal their food and cash benefits. Use the new Lock/Unlock Card feature to secure your DHS Independence card or P-EBT card to protect your benefits!

Locking your card is easy. Follow these 4 simple steps:



- 1 Download or open the ConnectEBT app(*) on your mobile device.
- 2 Securely log in to your account in the app.
- 3 Tap the new "Lock/Unlock Card" icon on the home screen.
- 4 Select "Lock My Card Everywhere" and click "OK"







Scan for more information

Your card is now locked and your benefits are protected! Whenever you go shopping, use the app to unlock your card and lock it again after you check out. It's that simple!

(*)= The ConnectEBT app by Conduent Inc. is available for free in both the Apple and Android app stores. Avoid using third-party apps that offer coupons and require your login information. These may be fake apps used by criminals to steal your benefits!